
## 

### DESIGN BRIEF RE-IMAGINING THE SHAKER DOOR




# GO BEYOND THE ORDINARY

At TruStile, design is at the center of our products and processes. We offer more design styles, sizes, and options than anyone else so our customers can imagine more and create without constraint. Discover how to elevate the popular Shaker door style with a few easy enhancements and ways to differentiate your next project.



Above: TS2210 in MDF with cove & bead (CB) sticking, flat (C) panel and white lami glass




## Don't underestimate doors as a critical design element

Imagine more than the same two-panel door style in every opening of a home. Well-designed doors have the power to transform a space and how you feel inside it. With TruStile, you have access to over 500 door styles, allowing you to bring your unique design vision to life.


Тор:	TM13340 doors in MDF with ¼" kerf cut reveals and frosted glass inserts
Bottom:	TS4100 doors in MDF with square stick (SS) sticking, white lami glass panels and louver panels

#### DESIGN BRIEF: RE-IMAGINING THE SHAKER DOOR



## Elevate Your Space with Glass and Mirrors

Differentiate and brighten rooms with glass and mirrors while still achieving a clean, minimalist Shaker aesthetic. TruStile makes it easy to replace panels with glass or add a full-length mirror to the back of any panel door.



Left:TM9000 pocket door in MDF with ¼" kerf cut reveals and inset mirror.Right:TS5000 in MDF with one step (OS) sticking and white lami glass.



### Get the Details Right

Every TruStile door is made to order to your exact specifications. Take your project to the next level by blending custom details with other elements in the home.



Left:TM9250 in MDF with ¼" kerf cut reveals and clear glassRight:TM9000 in MDF with ¼" kerf cut reveals



#### www.trustile.com